


to the











Module 23 High-Priestess role in ceremony large group

Connect, Call in Sacred Space, Call on Oversoul, Open to Receive



Spiritual/Creative/Financial Flow



ALCHEMY

Tools of the Profitable Priestess








New Second Chakra Sacred Story Sharing

Small Group Ceremony

• How did your planning go?

Questions?





High Priestess Role in Ceremony Earth Ceremony Focalize the Energy Large Group

Holding the Energy

- What's coming in
- What's leaving
- Each Individual
- The Group



Ceremonial Components

- Energetic attunement to place, purpose, and participants seen and unseen.
- Personal relevance. Alive for participants...
- Living Ceremony.
- Co-creative synergy.
- Focused celebratory attention.



Meal Metaphor

Beautiful Table - Altar Appetizers - Centering Main Course - Activation of Intent Dessert - Seal Ceremonial Energies





Ceremonies can be simple or complex. Created for one person, a small group, or a large crowd.

Ceremonies bridge the conscious and subconscious mind in a very powerful way.

Honor

Milestones: Initiation or other completions (graduations), marriage, birth. Transitions: Loss of a job, divorce, change of life, death. Deep Inner Healing. Boost success with creation focus. Honoring rhythms of Wheel of the Year and/or a moon phase.



Ceremonial Structure

Setting Intention Helping You Discover it's Growth Principles Apply Toward Your Life & Start Helping Others in Theirs Center & Open to Receive -Sacred Space



Working with Intention

What you do want to energize in your ceremony? Ceremony intent becomes the focus.

	Physical Realm	Key Word: Sacred
My Intention Name	Mystern School Teachings: Mystern School Teachings: Working with sourcare and form, auth-based spinsasity, honoring the sessions and cycles. Intrancic, besty and aesthetics, body development, bady knowing, bady wenty yotems, movement, sacred states and more Developmental Task: To Embody Wholemess	Soul Quality: Gratitude
Date	Emotional Realm Mystery School Teachings: Inver child work, self-esteen, mirror of relationships, development of emotional	Rey Word: Clear Saul Quality: Love Ecstatic Realm: Play
	maturity Developmental Task: Ranning clian, claim, current emotional water	Primary Power: Using Love at a force Level 2 Power: Infusion Natural Rhythm Cycle: Moon Places
	Mental Realm Mystery School Teachings: Sacred geometry, intention, meditation, correctors lunguage, proyee, vibrations, crystals, sound, color: Developmental Tesk: Consciously set your vibrational tone	Key Ward: Valansry Soul Quality: Pace Ecstatic Realm: Souring Primery Power: Istention Level 2 Power: Focus Natural Rhythm Cycle: Autology Wheel
	Action Realm Mystery School Teachings: Mananium cance, dance, accessing life force, habing action on your own behalf, right use of power. Developmental Tesk: Fully running your life force	Key Word: Dynamic Seud Quelity: Passion Ecstetic Realmic Energized Primary Power: Accos Level 3 Power: Stamanic Contribution Netural Rhythm Cycle: Day and Night
	Spiritual Realm Mystery School Teachings: Expression of the spirit, of Spirit pour own life, Contection to GodiGodess. Developmental Tests	Key Word' Eisence Seul Quelity: Companien Ecstable Realm: Divine Liveos Primary Power: Choice Level 3 Power: Co-creation

Basic Ceremonial Outline

Order and components are flexible.

Ceremony Creation

- 1. Determine the Intention for the ceremony.
- 2. Determine participants.
- 3. Determine location.
- Create Structure of the ceremony. Include participants, place, intention, and each elemental realm.

Day and Time of the Ceremony

- Prepare space. Create focal point and any other necessary components. Leave ceremonial space in better condition than you found it.
- 2. Prepare yourself. Prepare participants if needed.

Ceremony Itself

- 1. Enter ceremonial space.
- 2. Call in sacred space.
- 3. Initial Connection and Intention.
- 4. Body of Ceremony including each elemental realm. Earth

Water

Air

Fire

Spirit

5. Raise Energy.

- 6. Distribute energy appropriately.
- 7. Ground energy.

Raising the Energy of Celebration

Uplifts each person and community Imprints in cells Energetic Sustainability




Sacred Space

Just as you create a sacred place or physical space for an event or ceremony you also create a sacred mental/emotional/energetic/spirit ual internal space. Importance in your own work and holding space for others. You may or may not be doing ceremony with others.



Creating Your Ceremony

When Where Who Intent Ceremonial Structure



Earth Physical Realm

Physical Space Physical Safety Physical Connection Physical Ceremonies such as burial.




Water Emotional Realm

Emotional Connection Emotional Safety Harmonic cord in feeling realm Water in Ceremony such as using holy water or baptism.



Air Mental Realm

Ceremonial Intent Keeping the Focus Calling on the Unseen Mental Safety Air in Ceremony Utilizing the power of word.




Fire Action Realm

Keeping Ceremony Energized Utilizing the energy of the Ceremony Utilizing Activation Fire in Ceremony burning objects, candle-light, sacred fire, trance or altered states.



Spirit Spiritual Realm

Connection to the Divine Spiritual Resonance Bridging inner and outer world Healing old religious wounding Calling forth your essence self





Elemental Guidance

Sacred Timing











Imagine Holding the Container Questions ~ Insights





Amplify High Priestess Capacity



Gratitude, Ground & Close