
Melcome to the New Earth High Priestess Process





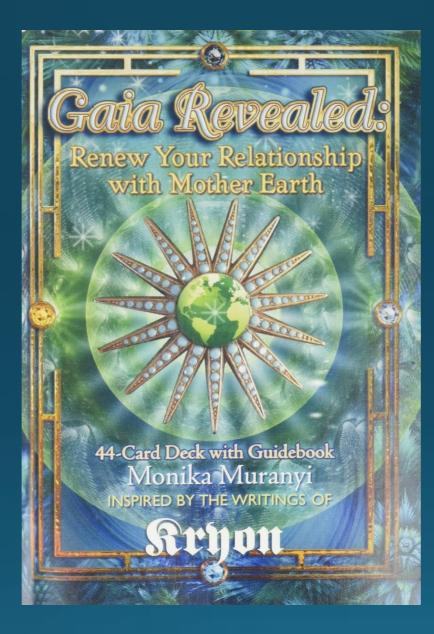
Module 21
High-Priestess role in ceremony small group

Connect,
Call in Sacred Space,
Call on Oversoul,
Open to Receive



Spiritual/Creative/Financial Flow







High Priestess Role in Ceremony

Focalize the Energy




Holding the Energy

- What's coming in
- What's leaving
- Each Individual
- The Group



Living Ceremony

The Potency (immediate and long term, personal and universal) of any ritual or ceremony is proportional to the participants' sustained, focused consciousness and intent preceding, during, and after the activity.



Ceremonial Components

- Energetic
 attunement to
 place, purpose, and
 participants seen
 and unseen.
- Personal relevance.
 Alive for participants...Living Ceremony.
- Co-creative synergy.
- Focused celebratory attention.



Meal Metaphor

- Beautiful Table Altar
- Appetizers –Centering
- Main Course –
 Activation of Intent
- Dessert Seal
 Ceremonial Energies



Ceremonies can be simple or complex. Created for one person, a small group, or a large crowd.

Ceremonies bridge the conscious and subconscious mind in a very powerful way.



Honor

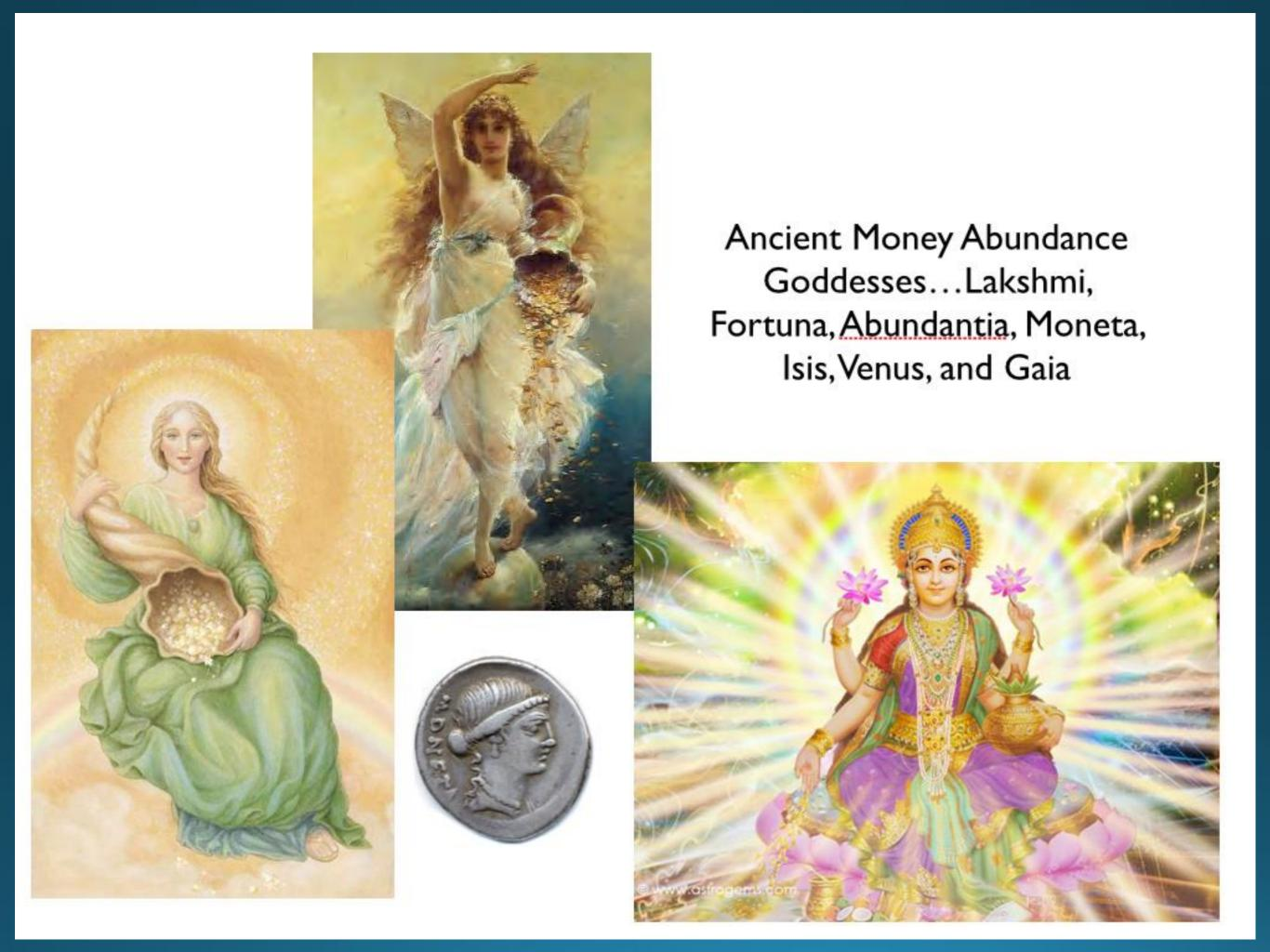
- Milestones: Initiation or other completions (graduations), marriage, birth.
- Transitions: Loss of a job, divorce, change of life, death.
- Deep Inner Healing.
- Boost success with creation focus.
- Honoring rhythms of Wheel of the Year and/or a moon phase.




Suggested For Experience

- 1 personal ceremony
- 2 small group ceremonies
- 1 large (over 10)
- You create the ceremony.
- The Small Group co-creates.
- Large group either way.





Money
Ceremony



Group co-created ceremony
How to handle.



Ceremonial Structure

- Setting Intention
- Helping You
 Discover it's Growth
 Principles
- Apply Toward Your Life & Start Helping Others in Theirs
- Center & Open to Receive - Sacred Space



Working with Intention

- What you do want to energize in your ceremony?
- Ceremony intent becomes the focus.



Basic Ceremonial Outline

Order and components are flexible.

Ceremony Creation

- 1. Determine the Intention for the ceremony.
- 2. Determine participants.
- 3. Determine location.
- Create Structure of the ceremony. Include participants, place, intention, and each elemental realm.

Day and Time of the Ceremony

- Prepare space. Create focal point and any other necessary components. Leave ceremonial space in better condition than you found it.
- 2. Prepare yourself. Prepare participants if needed.

Ceremony Itself

- Enter ceremonial space.
- Call in sacred space.
- 3. Initial Connection and Intention.
- 4. Body of Ceremony including each elemental realm.

Earth

Water

Air

Fire

Spirit

- Raise Energy.
- Distribute energy appropriately.
- 7. Ground energy.

Raising the Energy of Celebration

- Uplifts each person and community
- Imprints in cells
- EnergeticSustainability



Sacred Space

- Just as you create a sacred place or physical space for an event or ceremony you also create a sacred mental/emotional/ energetic/spiritual internal space.
- Importance in your own work and holding space for others.
- You may or may not be doing ceremony with others.



Earth in sacred space

- Creating & calling in sacred space means you are consciously inviting Divine Spirit into whatever it is you may be doing -from ceremony to bill paying.
- Connecting to and working with your clients and on/in your business.



Directions

- Many different systems
- Use them in Astrological terms
- Masculine & Feminine Axis



Invoking Earth

Physical/material realm Calling into sacred space Creating an altar Prayer or blessing



The Power of Earth
The Physical Realm

Your Body

Groundedness

Good Health

A Happy Home

Fertility in all or certain aspects of our lives

Strength

Gratitude

Abundance

Rhythms of Life

Honor the sacredness of our beloved Earth and our precious bodies

Knowledge from Nature

Animals that walk on four legs

Gnome

Astrological Archetypes of Taurus, Virgo and Capricorn



Calling in Sacred Space

Direction: North

We invite the direction of the North and the element of Earth - the physical realm - to our circle. With Earth we activate our ability to gain inner knowledge from our connection to nature. We ask to embody wholeness with Spirit fully connected to our bodies, and for constant awareness of the sacredness of all life. We ask to hear the deep wisdom of our body as it assists us in maintaining good health. We learn to structure sustainable foundations and earth-centered systems. We call on bear, cats, dogs, horses, and all four-legged creatures that walk the earth in harmony with her rhythm. As we develop the soul quality of gratitude, may Earth share with us her guidance on fertility and abundance so we may become grounded in all endeavors. As we activate the power to stand on our own, may we be aligned with the highest good for all.






Natural Shythme¹⁶ Calling In Served Space - Earth 10 Lina Michaels 200



Earth altar item Examples

- Basic rock
- Animal Bear, lion, buffalo, those that walk close to the earth
- Mystical Gnomes
- Everyday salt, grain, bread, or a plant



Invoking Water

- Emotional/feeling Realm
- Calling into sacred space
- Creating an altar
- Prayer or blessing



The Power of Water

The Feeling and Emotional Realm

Emotional Support

Intuition

Clear Emotions

Friendship

Understanding

Good Relationships

Being Bathed in Love

Allowing Life to Flow

Sustainability

Birthing Waters

Ebb and Flow

Giving and Receiving

Feeling Guidance

Fluidity

Rejuvenation and Regeneration

Water Sprites

Dolphins, Whales, Fish, and Water creatures

Astrological Archetypes of Cancer, Scorpio, and Pisces



0

Direction: Sout

We invite the direction of the South and the element of Water - the emotional realm - to our circle. With Water we activate our emotional maturity and ask to have the wisdom to respond, instead of to react, to life. We ask that our emotional realm be clear, clean, and current. We invite the spirit of the lakes, rivers, streams, oceans, and rain to join us. We invite the dolphins, whales, fish, mermaids, and water sprites to our circle. We honor our inner child, the deep teachings of the mirror of relationships, and the potency of regeneration. We activate and align the Water power of love with the highest good for all.





Water altar item Examples

- Basic shell
- Creature Fish,
 Dolphin,
 or Whale
- Mystical Water Sprites or Mermaids
- Everyday a beautiful vessel containing Water



Invoking Air

- Mental/vibrational Realm
- Calling into sacred space
- Creating an altar
- Prayer or blessing



The Mental Realm

Vibrational Attunement

Wisdom

Good Communication

Clean Air

The Ability to Listen

Breath of Life

Intellectual Growth

Knowledge

Intention

Clear Thinking

Clarity

Perspective

Knowing

Power of Prayer

Meditation

Fairies

Angels

Winged Ones

We invite the direction of the West and the element

Calling in Sacred Space

of Air - the mental realm - to our circle. With Air we activate the precious gift that the breath of life gives us. We ask to hear our inner voice of wisdom. We activate our ability to consciously set the vibrational tone of our lives. We ask to see the cosmic and archetypal perspective of our personal and mass consciousness belief systems. We open to deep listening to one another. As we call on the birds and the winged ones, we ask for the courage to be the visionaries for our time. We call on the angelic realm and all those who assist us on the inner realm to guide our path. We claim the Air power of intention and align our intentions with the highest good of all.



Astrological Archetypes of Gemini, Libra, and Aquarius



Air altar item Examples

- Basic feather
- Creature any type of bird, bats, butterflies, or anything that flies
- Mystical Fairies
- Everyday sage or incense



Invoking Fire

- Action/energy Realm
- Calling into sacred space
- Creating an altar
- Prayer or blessing



The Power of Fire

The Action Realm

Passion

Transformation

Sexuality

Illumination

Ambition

Ecstasy

Right Use of Power

Joy

Living Fully

Life-Force

Warmth

Energy Will

Movement

Dragons

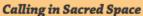
Snakes

Phoeni

Astrological Archetypes of Aries, Leo, and Sagittarius







Direction: Ea

We invite the direction of the East and the element of Fire - the action realm - to our circle. With Fire we activate new beginnings, our passion, sexuality, vitality, and growth. We honor the power of transformation and purification. We call on the Fire realm beings: dragons, snakes, and the phoenix. We invoke the power of the sun, light, life-force energy, and our Radiant Selves. We connect with our ambition, ecstasy, warmth, and joy. We ask to grow in wisdom as we shine the light of awareness on our inner world. We claim the power of our actions and align them with the highest good for all.





Natural Khythrus** Celling In Served Space - Five 10 Lisa Michaela 2008



Fire Altar Examples

- Basic candle
- Creature snakes, lizards, & salamanders
- Mystical Dragon
- Everyday Chili Peppers



Invoking Spirit

- Spirit/Soul Realm
- Calling into sacred space
- Creating an altar
- Prayer or blessing



The Power of Spiri God and Goddess

Divine Masculine

Divine Feminine

Essence Expression

Personal Responsibility

Grace and Trust

Desire

Sacred Union

Life Purpose

Upliftment

Unified Field

Creativity

Compassion

Balance

Spiritual Growth

Guides and Teachers

Yin and Yang

Receptive and Active Energies

Personal Divinity and Humanity

Sun and Moon



Calling in Sacred Space

Direction: Center

We invite the direction of Center and Spirit to our circle. We honor both the Divine Feminine and Divine Masculine. We activate the As Above/So Below Mysteries and the As Within/So Without Mysteries. We call on the deep wisdom of the yin and yang, receptive and active forces. We ask to align the forces within toward inner balance, allowing the wisdom and rhythm of the sun and moon to guide our own lives. We call on all those connected to sacred union: Goddess and God, Magdalene and Christ, Gaia and Green Man, Isis and Osirus, Shakti and Shiva. We call forth our own inner essence and ask that our expression in the world be toward the highest good of all. May we use our power of choice wisely, and may we have compassion for all life. May we grow in our ability to activate a unified field of awareness, bringing forth our Spirit filled desires with grace and ease.



Natural Rhythme** Calling In Secret Space - Spirit \otimes Liea Michaels 2008



Invoking Spirit

- Honoring Feminine
 & Masculine
 Expression
- Deep Inner Healing Religion - Soul Expression
- Union for Creation




Spirit Altar Item Examples

- Basic photo of yourself
- Anything you create
- Flowers
- Pictures and Statues of Divine Beings
- Anything sacred to you



Earth Physical Realm

- Physical Space
- Physical Safety
- Physical Connection
- Physical Ceremonies such as burial.



Water Emotional Realm

- **Emotional Connection**
- Emotional Safety
- Harmonic cord in feeling realm
- Water in Ceremony such as using holy water or baptism.



Air Mental Realm

Ceremonial Intent

- Keeping the Focus
- Calling on the Unseen Mental Safety
- Air in Ceremony
 Utilizing the power of word.



Fire Action Realm


Keeping Ceremony Energized

- Utilizing the energy of the Ceremony
- Utilizing Activation
- Fire in Ceremony burning objects, candle-light, sacred fire, trance or altered states.



Spirit Spiritual Realm

- Connection to the Divine
- Spiritual Resonance
- Bridging inner and outer world
- Healing old religious wounding
- Calling forth your essence self






Elemental Guidance

Sacred Timing



Integration & Raising the Energy Celebrate Ceremony





Gratitude, Ground & Close