


to the











### Module 22 High-Priestess role in ceremony large group

Connect, Call in Sacred Space, Call on Oversoul, Open to Receive



### **Spiritual/Creative/Financial Flow**



ALCHEMY

Tools of the Profitable Priestess








### New Second Chakra Sacred Story Sharing

### Small Group Ceremony

• How did your planning go?

Questions?





High Priestess Role in Ceremony Earth Ceremony Focalize the Energy Large Group

### Holding the Energy

- What's coming in
- What's leaving
- Each Individual
- The Group



### Ceremonial Components

- Energetic attunement to place, purpose, and participants seen and unseen.
- Personal relevance. Alive for participants...
- Living Ceremony.
- Co-creative synergy.
- Focused celebratory attention.



# Meal Metaphor

Beautiful Table - Altar Appetizers - Centering Main Course - Activation of Intent Dessert - Seal Ceremonial Energies





Ceremonies can be simple or complex. Created for one person, a small group, or a large crowd.

Ceremonies bridge the conscious and subconscious mind in a very powerful way.

## Honor

Milestones: Initiation or other completions (graduations), marriage, birth. Transitions: Loss of a job, divorce, change of life, death. Deep Inner Healing. Boost success with creation focus. Honoring rhythms of Wheel of the Year and/or a moon phase.



## Ceremonial Structure

Setting Intention Helping You Discover it's Growth Principles Apply Toward Your Life & Start Helping Others in Theirs Center & Open to Receive -Sacred Space



# Working with Intention

What you do want to energize in your ceremony? Ceremony intent becomes the focus.

	Physical Realm	Key Word: Sacred
My Intention Name	Mystern School Teachings: Mystern School Teachings: Working with sourcare and form, auth-based spinsasity, honoring the sessions and cycles. Intrancic, besty and aesthetics, body development, bady knowing, bady wenty yotems, movement, sacred states and more Developmental Task: To Embody Wholemess	Soul Quality: Gratitude
Date	Emotional Realm Mystery School Teachings: Inver child work, self-esteen, mirror of relationships, development of emotional	Rey Word: Clear Saul Quality: Love Ecstatic Realm: Play
	maturity Developmental Task: Ranning clian, claim, current emotional water	Primary Power: Using Love at a force Level 2 Power: Infusion Natural Rhythm Cycle: Moon Places
	Mental Realm Mystery School Teachings: Sacred geometry, intention, meditation, correctors lunguage, proyee, vibrations, crystals, sound, color: Developmental Tesk: Consciously set your vibrational tone	Key Ward: Valansry Soul Quality: Pace Ecstatic Realm: Souring Primery Power: Istention Level 2 Power: Focus Natural Rhythm Cycle: Autology Wheel
	Action Realm Mystery School Teachings: Mananium cance, dance, accessing life force, habing action on your own behalf, right use of power. Developmental Tesk: Fully running your life force	Key Word: Dynamic Seud Quelity: Passion Ecstetic Realmic Energized Primary Power: Accos Level 3 Power: Stamanic Contribution Netural Rhythm Cycle: Day and Night
	Spiritual Realm Mystery School Teachings: Expression of the spirit, of Spirit pour own life, Contection to GodiGodess. Developmental Tests	Key Word' Eisence Seul Quelity: Companien Ecstable Realm: Divine Liveos Primary Power: Choice Level 3 Power: Co-creation

### **Basic Ceremonial Outline**

Order and components are flexible.

### Ceremony Creation

- 1. Determine the Intention for the ceremony.
- 2. Determine participants.
- 3. Determine location.
- Create Structure of the ceremony. Include participants, place, intention, and each elemental realm.

### Day and Time of the Ceremony

- Prepare space. Create focal point and any other necessary components. Leave ceremonial space in better condition than you found it.
- 2. Prepare yourself. Prepare participants if needed.

### Ceremony Itself

- 1. Enter ceremonial space.
- 2. Call in sacred space.
- 3. Initial Connection and Intention.
- 4. Body of Ceremony including each elemental realm. Earth

Water

Air

Fire

Spirit

5. Raise Energy.

- 6. Distribute energy appropriately.
- 7. Ground energy.

# Raising the Energy of Celebration

Uplifts each person and community Imprints in cells Energetic Sustainability



# Sacred Space

Just as you create a sacred place or physical space for an event or ceremony you also create a sacred mental/emotional/energetic/spirit ual internal space. Importance in your own work and holding space for others. You may or may not be doing ceremony with others.



# Creating Your Ceremony

When Where Who Intent Ceremonial Structure




## Earth Physical Realm

Physical Space Physical Safety Physical Connection Physical Ceremonies such as burial.




## Water Emotional Realm

Emotional Connection Emotional Safety Harmonic cord in feeling realm Water in Ceremony such as using holy water or baptism.



### Air Mental Realm

Ceremonial Intent Keeping the Focus Calling on the Unseen Mental Safety Air in Ceremony Utilizing the power of word.




## Fire Action Realm

Keeping Ceremony Energized Utilizing the energy of the Ceremony Utilizing Activation Fire in Ceremony burning objects, candle-light, sacred fire, trance or altered states.



### Spirit Spiritual Realm

Connection to the Divine Spiritual Resonance Bridging inner and outer world Healing old religious wounding Calling forth your essence self





# Elemental Guidance

## Sacred Timing











## Imagine Holding the Container Questions ~ Insights





# Amplify High Priestess Capacity

New Second Chakra Sacred Story Sharing

NO CLASS NEXT WEEK! WRITEYOUR <u>NEW</u> MONEY STORY & YOUR <u>WEALTH INTENTION!</u>



# Gratitude, Ground & Close